## Vacuuming the carpet

### Why is it important to vacuum the carpet?

It is important to vacuum the carpet because:

- The carpet gets dirty and dusty.
- The carpet gets smelly.
- It is unhealthy for you to breathe in dust.

## These are the things you will need:

Vacuum cleaner:

#### How to vacuum the carpet

1. Pick up small items from the floor so they don't get vacuumed up.



2. Move furniture, if possible.



3. Plug in and turn on the vacuum cleaner.



4. Vacuum by pushing the cleaner away from you in a straight line then pulling it back

towards you.




# Vacuuming the carpet visual procedure















Put visuals on this side in sequence.	Put visuals on this side when task completed.

## Vacuuming the carpet

Please read to the student and then match the picture:

1. Pick up small items from the floor so they don't get vacuumed up.




2. Move furniture, if possible.



3. Plug in and turn on the vacuum cleaner.



4. Vacuum by pushing the cleaner away from you in a straight line then pulling it back towards you.



#### **Vacuuming the carpet**

Tick when complete.




1. Pick up small items from the floor so they don't get vacuumed up.



2. Move furniture, if possible.



3. Plug in and turn on the vacuum cleaner.



4. Vacuum by pushing the cleaner away from you in a straight line then pulling it back towards you.

